



# Premiere Pro Training + Certification















#### Global Certifications



























## Intro to the **Premiere Pro Program**

Premiere Pro is used for editing videos, commercials and other film, television, and online video. It is a comprehensive video editing software application and is also available as part of the Adobe Creative Cloud set of applications.

## About the **Premiere Pro Certification**

This course is designed for clearing the TechVidya Premiere Pro Certification. The entire course content is in line with the certification program and helps you clear the certification exam with ease and get the best jobs in top MNCs.

As part of this training, you will be working on real-time projects and assignments that have immense implications in the real-world industry scenarios.

At the end of this program, there will be a assessment that perfectly reflects the type of questions asked in the certification exam and helps you score better marks.

TechVidya Course Completion Certificate will be awarded upon the completion of the project work and upon scoring at least 60% marks in the final assessment.

## Objectives of the **Premiere Pro Certification**

- Understand terminology used in video editing
- Create, edit, and combine sequences
- Edit and combine audio, video, and still images
- Create titles and credits for videos
- Publish a video to a format suitable for web use

## Prerequisites of the **Premiere Pro Program**

This course assumes no previous experience, and takes you from the absolute beginner concepts and then goes into more detail.



#### **Module 1:** Introduction to Adobe Premiere Pro

- Introduction to Premiere Pro
- What is Video (Clip, Shot, Video)
- What is Editing

#### **Module 2:** Adobe Premiere Pro Basics Training

- Nonlinear editing in Adobe Premiere Pro
- Expanding the workflow
- Touring the Adobe Premiere Pro workspace

#### **Module 3:** Broadcasting Standard

- Pal
- NTSC
- Secam

#### **Module 4**: Setting Up a Project

- Setting up a project
- Setting up a sequence

#### **Module 5**: Essentials of Video Editing

- Digitizing & Improting files and folder
- Using the Source Monitor
- Navigating the Timeline
- Essential editing commands



#### **Module 6**: Working with Clips and Markers

- Program Monitor controls
- Controlling resolution
- Using markers
- Selecting clips
- Moving clips

#### **Module 7:** Adding Transitions

- What are transitions?
- Edit points and handles
- Adding video transitions
- Using A/B mode to fine-tune a transition
- Adding audio transitions

#### **Module 8:** Advanced Editing Techniques

- Four-point editing
- Retiming clips
- Replacing clips and footage
- Nesting sequences
- Regular trimming
- Advanced trimming
- Trimming in the Program Monitor panel

### Module 9: Putting Clips in Motion

- Adjusting the Motion effect
- Changing clip position, size, and rotation
- Working with keyframe interpolation
- Using other motion-related effects



#### **Module 10:** Multicamera Editing

- The multicamera process
- Creating a multicamera sequence
- Switching multiple cameras
- Finalizing multicamera editing

#### **Module 11**: Editing and Mixing Audio

- Setting up the interface to work with audio
- Examining audio characteristics
- Adjusting audio volume
- Adjusting audio levels in a sequence

#### Module 12: Sweetening Sound

- Adjusting EQ
- Applying effects in the Audio Mixer
- Cleaning up noisy audio

#### Module 13: Adding Video Effects

- Working with effects
- Keyframing effects
- Effects presets
- Frequently used effects
- Overlays and filters



#### **Module 14:** Color Correction and Grading

- Color-oriented workflow
- Fixing exposure problems
- Fixing color balance
- Special color effects
- 3D Lut

#### **Module 15:** Exploring Compositing Techniques

- What is an alpha channel?
- Making compositing part of your projects
- Working with the Opacity effect
- Working with alpha-channel transparencies
- Color keying a greenscreen shot
- Using mattes

#### Module 16: Title, Captions & Text

- Video typography essentials
- Creating titles
- Stylizing text
- Working with shapes and logos
- Making text roll and crawl



#### **Module 17:** Managing Your Projects

- The File menu
- Using the Project Manager
- Final project management steps
- Importing projects or sequences
- Managing collaboration
- Managing your hard drives

#### Module 18: Project Exporting

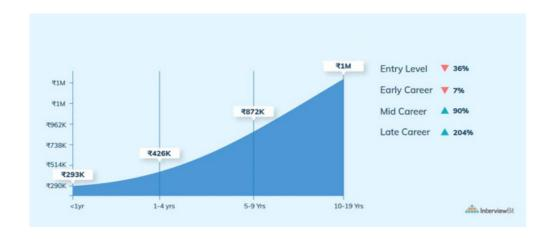
- Export setting
- Rendering
- Get the Final Render (Video File)

#### **Module 19:** Interview Preparation

- PD Classes
- Resume Preparation
- Interview Question Preparation



### Benefits as **Premiere Pro**



## Our Training Benefits as Premiere ProProgram

- Our complete training is constructed as per the current industry standard.
- Live Project & Industrial Based Training.
- One of the biggest team of Certified Expert & Competent Trainers.
- Easy to understand study material.
- Regular and Weekends classes for IT & Software training is provided.
- Interaction, analysis and case studies are an integral part of the training.
- Smart Labs with Real Latest Equipments.
- Students are free to access the labs for an unlimited number of hours
- Free Study Material, e-PDFs, Video Trainings, Sample Questions.
- Globally Recognized Course Completion Certificate.
- The ability to retake the class at no-charge as often as desired.
- One-on-One attention from instructors.
- Helps students to take knowledge of complex technical concepts.
- Post Training Support will help the students.
- Personality Development & Interview Preparation classes.
- 100% Job Assistance with dedicated training & placement team.





## Join One of the Best Premiere Pro Institute in India

(In-Class & Live Online Training by Industry Experts)



5740+ Batches Completed



68806+ Students Trained



470+ Skilled Instructors









## **Our Latest Reviews**



Hi All, I am Shilpa and i have done my Certification from TechVidya. The study environment is good and trainers are full of knowledge. I personally recommend TechVidya Institute to all the students who looking for quality education and sincere about there future.

I am grateful to TechVidya - both the faculty and the Training & Placement Department. They've made efforts ensuring maximum number of placed students. The Institute started grooming us for placements in the first few months including courses such as Professional Excellence Program and Professional Skills Enhancement. I suggest to join TechVidya which comes under top 10 IT & Software training institute.





Hi I am Amit Kumar and my Enrollment ID with TechVidya is TV230967. I completed my Certification from TechVidya. They provides IT & Software courses in more practical & real scenario basis. Complete project based training help me to sharpen my technical skills.

TechVidya has always believed in helping and guiding its students and it was no different during the placement time. Regular classes held to help us with our aptitude and technical skills. Recommend to all the students who looking for best computer classes with quality education. Thanks TechVidya for explore my career.







# RECORD BREAKING PLACEMENTS 100% JOB PLACEMENT ASSISTANCE



## Premiere Pro Training + Certification





## **Career Assistance Services**



Career Oriented Sessions



Resume & LinkedIn Profile Building



**E**8

**Mock Interview Preparation** 

After 80% of the Course Completion

益

**1 on 1 Career Mentoring Sessions** 

After 90% of the Course Completion



Assured Interviews After 9

After 90% of the Course Completion



**1 Year Placement Assistance** 

After 100% of the Course Completion





## Premiere Pro Training + Certification













































































## Premiere Pro Training + Certification



## **TechVidya In News**



08-Jan

ET Now- Startup Central

#### **TIMESNOWNEWS.COM**

22-Dec

What skills in demand & how should upgrade?

## BusinessLine

14-Nov

Turning executive education into class act

## **Education TIMES**

30-Sep

TechVidya Campaign #StayUpdatedStayAhead



02-Sep

How TechVidya enhance learning experience

#### THE ECONOMIC TIMES

16-Jun

The journey of an EduTech Company



## **Contact Us**



## **Address:**

TechVidya Career Private Limited A-78, Ground Floor Sector-2, Noida, Uttar Pradesh Landmark: Front of Metro Sec-15

## f

https://www.facebook.com/techvidya15

## **Number & Mail ID:**

+91 83759 66700

+91 98714 38701

Email: info@techvidya.education

www.techvidya.education



<u>https://twitter.com/tech\_vidya</u>